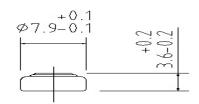
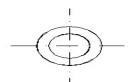
#312 Ni-MH BUTTON CELL

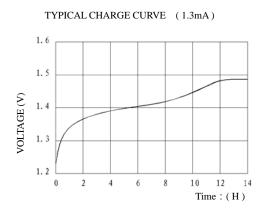
TECHNICAL DATA

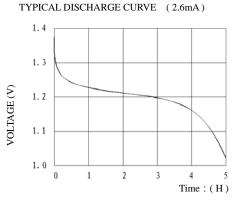


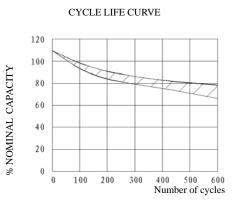


Model	Voltage	Capacity	Recommended Trickle Charge Current	Nominal Charge Current	Normal Charging Time	Nominal Discharge Current	Weight
P312	1.2V	13mAh	0.4~0.7mA	1.3mA	14~16h	2.6mA	0.6g

TECHNICAL CHARACTERISTICS



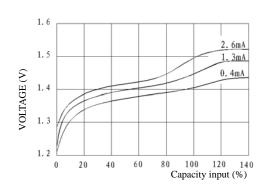


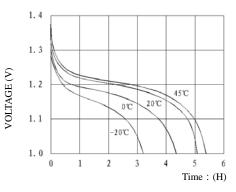


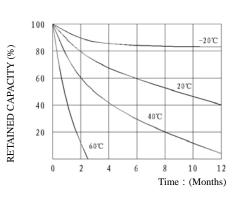
TYPICAL CHARGE CURVE AT VARIOUS CURRENTS

DISCHARGE CURVE AT VARIOUS TEMPERATURES (2.6mA)

SELF DISCHARGE RATE AT VARIOUS TEMPERATURES







TECHNICAL INFORMATION

APPLICATION

This specification applies to the Ni-MH batteries

Model: P312

CELL AND TYPE

2.1 Cell : Sealed Ni-MH Button Cell

2.2 Type : Button type

2.3 Size type: 1.2V

RATINGS 3.

3.1 Nominal voltage : 1.2V 3.2 Nominal capacity 13mAh

3.3 Typical weight 0.6g

Standard charge 1.3mA×14hours

3.5 Rapid charge 2.6mA×6hours

Trickle current : 0.39mA 3.6 Discharge cut-off voltage: 1.0V

3.7 Temperature range for operation (Humidity: Max.85%)

Standard charge $0 \sim +45$ °C

Rapid charge +10 ~ +45°C

Trickle charge 0 ~ +45°C

Discharge -10 ~ +45°C

Temperature range for storage (Humidity: Max.85%)

> -20 ~ +35°C Within 2 years

Within 6 months $-20 \sim +45$ °C

Within a month $-20 \sim +45$ °C

Within a week $-20 \sim +55$ °C

4. ASSEMBLY & DIMENSIONS

Per attached drawing

5. PERFORMANCE

5.1 TEST CONDITIONS

The test is carried out with new batteries (within a month after delivery) ambient conditions

Temperature: $+25 \pm 5$ °C

Humidity: $60 \pm 20\%$

Note 1

Standard charge : 1.3mA×14hours

Standard discharge : 2.6mA to 1.0V

5.2 TEST METHOD & PERFORMANCE

Test	Unit	Specification	Conditions	Remarks
Capacity	mAh	≥ 13	Standard Charge/discharge	Up to 3 cycles Are allowed
Open Circuit Voltage (OCV)	Voltage (V)	≥ 1.3	After 1 hour standard Charge	
Internal Impedance	mΩ /cell	≤ 4000	Upon fully charge (1KHz)	
High rate Discharge (6.5 mA)	Minute	≥ 60	Standard charge Before discharge	
Discharge Current	mA	6.5	Maximum continuous Discharge current	
Over charge		No leakage Not explosion	0.39mA charge one year	
Charge Retention	mAh	10.4	Standard charge; Storage: 28 days; Standard discharge	
Cycle Life	Cycle	≥ 400	IEC/CEI61951-2:2001. 4.4	
Leakage		No leakage nor Deformation	Fully charge at 1.3mA, Stand 14 days	

Note 2 IEC/CEI61951-2:2001. 4.4 cycle life

Cycle number	Charge	Stand in charged Condition	Discharge
1	1.3mA for 16h	None	3.25mA for 2h20min

2-48	3.25mA for 3h10min	None	3.25mA for 2h20min
49	3.25mA for 3h10min	None	3.25mA to 1.0V/cell
50	1.3mA for 16h	1h to 4h	2.6mA to 1.0V/cell

1.Befor the endurance in cycles test, the cell shall be discharged at 2.6mA to a final voltage of 1.0V/cell.

2. The following endurance test shall then be carried out, in an ambient temperature of 20°C±5°C.

5.3 Humidity

The battery shall not leak during the 14 days which it is submitted to the condition of a temperature of 33±3°C and a relative humidity of 80±5%.

6. OTHERS

- 6.1 We recommend you to set the cut-off voltage at 1.0V/cell.
- 6.2 If the cut-off voltage is above 1.1V/cell, the battery may be underutilized resulting insufficient use of the available capacity.
- 6.3 If it is below 1.0V/cell,the battery may have discharge or reverse charge to the cell.

7. PRECAUTION

The cells shall be delivered in charged condition. Before testing or using, the cell shall be discharged at 20±5°C at a constant current of 2.6mA to a final voltage of 1.0V/cell.

- 7.1 Avoid throwing cells into a fire or attempting to disassemble them.
- 7.2 Avoid short circuiting the cells.
- 7.3 Avoid direct solidarity to cells.
- 7.4 Observe correct polarity when connecting.
- 7.5 Do not charge with more than our specified current.
- 7.6 Use cells only within the specified working temperature range.
- 7.7 Store cells in dry and cool place.